

The BRT4000 Series, offered in two distinct models BRT43/45, provides uncompromising style, selection and performance. These premium b-vent radiant (clean-face) designs offer a multi-dimensional refractory log arrangement, dual tube burner and ember bed to provide continuous ambiance without additional heat to the room.



FEATURED BRT4336 with Stacked Refractory and Split Oak Log Set

EXCLUSIVE FEATURES


- Available in 36" and 42" radiant (clean-face) models
- 🔥 Both use 6" b-vent
- Millivolt (Remote-ready) or electronic ignition
- M Dual tube burner creates dramatic yellow flames with glowing ember bed
- M Detailed ceramic fiber "split oak" log set with log grate
- BRT43 Stacked Refractory Panel Interior
- BRT45 Herringbone Refractory Panel Interior
- Screens retract into hidden screen pockets
- Hidden gas controls with damper safety switch
- M Durable textured powder coat finish
- Optional outside air kit for increased performance
- Optional remote controls available for all models
- Multiple Access pre-wired electrical J-box
- 4 20-year limited warranty




FEATURED BRT4542 with Herringbone Refractory Panel Interior and Split Oak Log Set

INTERIORS

(Required)






Stacked

EXTERIOR OPTIONS

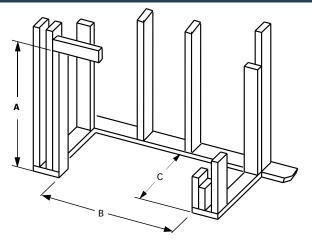
(Optional)





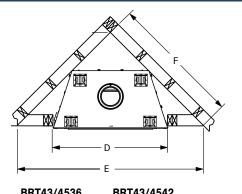
Bi-Fold Glass Doors or Fixed Glass Doors

FLAT WALL FRAMING SPECIFICATIONS



	BRT43/4536	BRT43/4542	
А	40-3/8"	44-3/8"	
В	41-1/4"	48-1/4"	
С	21-3/8"	23-1/8"	

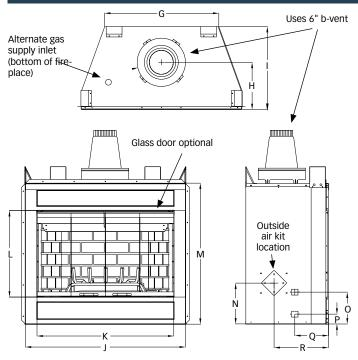
CORNER FRAMING SPECIFICATIONS



	DI1140/4000	DIT 1 75/ 7572
D	41-1/4"	48-1/4"
E	73-7/8"	83-7/8"
F	52-3/16"	59-5/16"

ON THE COVER: BRT4536 with Herringbone Refractory Panel interior

APPLIANCE SPECIFICATIONS



	BRT43/4536	BRT43/4542
G	29"	36"
Н	12"	14"
I	21-1/4"	23"
J	41"	48"
К	34-3/4"	42"
L	21"	24"
М	36"	40"
Ν	10-1/2"	12-1/2"
0	8-1/8"	8-1/8″
Р	2-1/2"	2-1/2"
Q	8-5/8"	10-1/2"
R	13-7/8″	14"

FIREPLACE BTU - Listed to ANSI Z21.50 as a decorative gas appliance.

MODEL	FUEL	BTU/HR
BRT4336	NG	40,000
BRT4336	LP	40,000
BRT4536	NG	40,000
BRT4536	LP	40,000
BRT4342	NG	45,000
BRT4342	LP	45,000
BRT4542	NG	45,000
BRT4542	LP	45,000

IMPORTANT NOTES:

As with any fireplace, this appliance is extremely hot during operation. Read and understand all operating instructions before using this appliance. For further information, consult your dealer.

Local conditions, such as elevation, wind, vent configuration and choice of fuel will affect overall appearance of the fire and heating performance. Performance can also vary with home design and insulation, climate, condition and type of fuel used, appliance location, burn rate, accessories chosen, chimney installation and how the appliance is operated.

Diagrams, illustrations and photographs are not to scale—consult installation instructions. Product designs, materials, dimensions, specifications, colors and prices are subject to change or discontinuance without notice.



785691M 09/23

Visit us online SuperiorFireplaces.us.com



