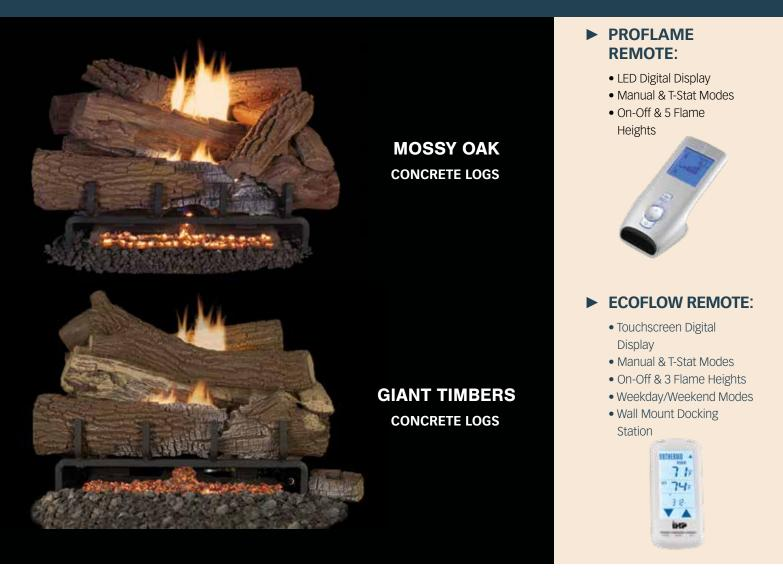




# **MEGA-FLAME SERIES**



**THE MEGA-FLAME Series** boasts a triple burner to achieve the look of a real wood fire! The burner is cantilevered to produce tall flames that will not be dwarfed by its massive 19" high logs, the tallest in the industry. The MEGA-FLAME Series features two burners of bright yellow flames, plus a lower burner that creates a glowing ember bed. All models are heater rated with 99% heat efficiency and include a wood-burning grate appearance.

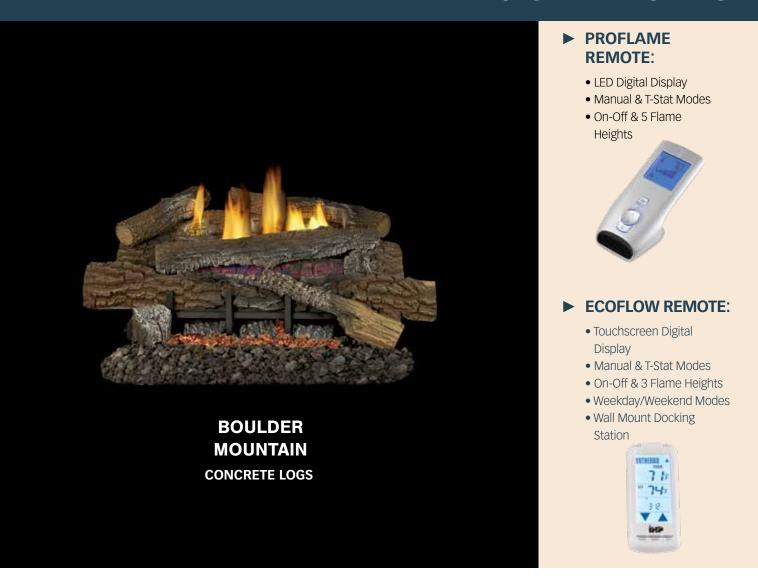
- Available in 24", 30", and 36" sizes
- Tall dancing yellow flames and ember bed for wood fire realism
- Highly detailed logs with the wood grain texture and color of real wood logs
- Millivolt control model is remote ready for optional remote and wall controls (see page 8)
- Variable control model includes ProFlame remote control
- Electronic control model includes EcoFlow Touchscreen remote control
- Also listed for use in vented fireplace applications (requires damper clamp sold separately)

# **NATURE-FLAME SERIES**



**THE NATURE-FLAME SERIES** features a unique pan burner with random flames and a flickering ember bed to achieve the look of a real wood fire. The result is a striking appearance with a distinctly unique flame pattern. Hand crafted logs with high-definition bark and split wood details create the essence of authentic firewood. All models are heater rated with 99% heat efficiency and include a wood-burning grate appearance.

- Available in 18", 24", and 30" sizes
- Tall natural yellow flames and ember bed for wood fire realism
- Highly detailed logs with the wood grain texture and color of real wood logs
- Millivolt control model is remote ready for optional remote and wall controls (see page 8)
- Iectronic control model includes EcoFlow Touchscreen remote
- Also listed for use in vented fireplace applications (requires damper clamp sold separately)

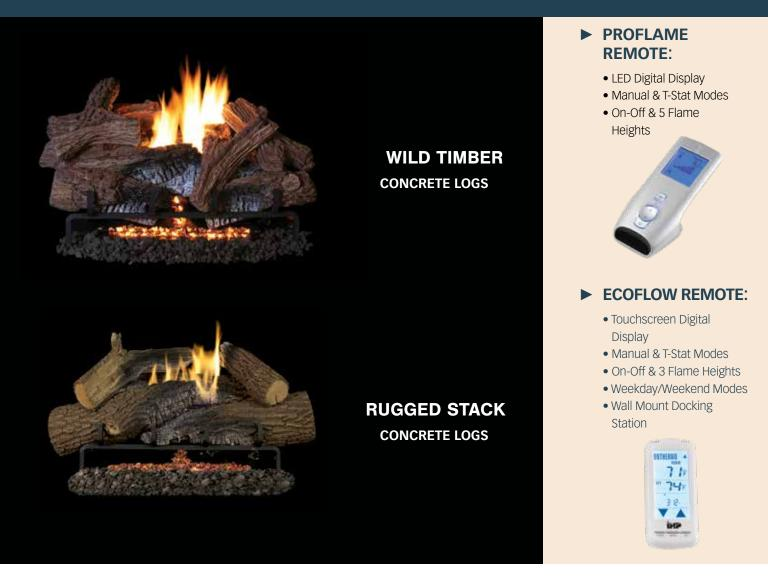


**GLOW-RAMP SERIES** 

**THE GLOW-RAMP Series** provides three distinct areas of flame: dancing yellow flames in the rear, glowing logs in the center and vibrant glowing embers in the front. All models are heater rated with 99% heat efficiency and include a wood-burning grate appearance. Hand crafted with high-definition bark and split wood details, the GLOW-RAMP series logs are molded from real timber to create the essence of authentic fire wood.

- Available in 18", 24", and 30" sizes
- Glowing center fiber log and ember bed for wood fire realism
- Highly detailed logs with the wood grain texture and color of real wood logs
- Millivolt control model is remote ready for optional remote and wall controls (see page 8)
- Variable control model includes ProFlame remote control
- Electronic control model includes EcoFlow Touchscreen remote control
- Also listed for use in vented fireplace applications (requires damper clamp sold separately)

# **TRIPLE-FLAME SERIES**



**THE TRIPLE-FLAME Series** features a unique triple burner and glowing ember bed at its base to achieve the look of a real wood fire. Flickering embers are achieved through the implementation of two unique technologies and the burner offers the distinctive feature of an additional row of flames behind the logs. The result is a striking appearance with a very deep flame pattern. All models are heater rated with 99% heat efficiency and include a wood-burning grate.

- Available in 18", 24", and 30" sizes
- Tall dancing yellow flames and ember bed for wood fire realism
- Highly detailed logs with the wood grain texture and color of real wood logs
- Millivolt control model is remote ready for optional remote and wall controls (see page 8)
- Variable control model includes ProFlame remote control
- Electronic control model includes EcoFlow Touchscreen remote control
- Also listed for use in vented fireplace applications (requires damper clamp sold separately)

# **DOUBLE-FLAME SERIES**

## **VENT-FREE GAS LOGS**



**THE DOUBLE-FLAME Series'** unique, clean-burning design provides 99% heating efficiency, which allows you to operate the logs vent-free with the fireplace damper closed. With no venting required, there is no heat loss up the chimney. Heating vent-free gas logs means you'll never again be left in the cold with wet logs or without heat during a power outage.

- Available in 18"and 24"sizes
- Two rows of dancing yellow flames
- Highly detailed logs with the wood grain texture and color of real wood logs
- Manual control model features variable high-low flame control
- Millivolt control model is remote ready for optional remote and wall controls (see page 8)
- Also listed for use in vented fireplace applications (requires damper clamp sold separately)

# **MEGA-FLAME Outdoor SERIES**



**THE MEGA-FLAME OUTDOOR Series** boasts a triple burner to achieve the look of a real wood fire! The burner is cantilevered to produce tall flames that will not be dwarfed by its massive 19" high logs, the tallest in the industry. Outdoor models feature two burners of bright yellow flames, a stainless steel chassis and grate, and an optional lava rock flame bed at its base (for vented applications only).

- Available in 24", 30", and 36" sizes
- Highly detailed logs with the wood grain texture and color of real wood logs
- Heavy-duty stainless steel chassis and grate for enhanced durability
- Optional volcanic stone flame bed (MFEB) available (For vented applications only)
- Millivolt control model is remote ready for optional remote and wall controls (see page 8)
- Electronic control model includes RCAF3 remote control
- Also listed for use in vented fireplace applications (requires damper clamp sold separately)

#### SPECIFICATIONS

	LOG	BURNER	MINI	MUM FIREB	OX DIMENS	ONS CONTROLS & BTUs						
SERIES	SIZE	SIZE	FRONT WIDTH		HEIGHT	DEPTH	MILLIVOLT		VARIABLE		ELECTRONIC	
			WIETT				NG	LP	NG	LP	NG	LP
MEGA-FLAME	24"	24"	32-1/4"	22-3/4"	28"	15-1/2"	40K-29K	40K-29K	38K-28K	39K-31K	38K-28K	39K-31K
	30"	24"	39"	26-3/4"	28"	15-1/2"	40K-29K	40K-29K	38K-28K	39K-31K	38K-28K	39K-31K
	36"	30"	47"	33"	28"	15-1/2"	40K-29K	40K-29K	38K-28K	39K-31K	38K-28K	39K-31K
NATURE-FLAME	18"	18"	26"	17"	17"	15"	30K-21K	29K-21K	_	_	30K-22K	30K-22K
	24"	24"	29"	22"	19"	15"	39K-28K	36K-25K		_	39K-28K	36K-25K
	30"	24"	33"	25"	19"	15"	39K-28K	36K-25K	_		39K-28K	36K-25K
GLOW-RAMP	18"	18"	26"	20"	17"	14-1/2"	28K-21K	29K -19K	28K-19K	28K-21K	30K-21K	30K-24K
	24"	24"	29"	22"	17"	14-1/2"	39K-25K	39K-23K	39K-25K	39K-27K	39K-26K	39K-30K
	30"	24"	32"	22"	21"	14-1/2"	39K-25K	39K-23K	39K-25K	39K-27K	39K-26K	39K-30K
TRIPLE-FLAME	18"	18"	28"	20"	19"	14"	30K-21K	30K-24K	30K-21K	30K-24K	28K-24K	28K-24K
	24"	24"	30"	22"	19"	14"	39K-28K	39K-28K	39K-28K	39K-28K	39K-28K	39K-28K
	30"	24"	40"	30"	19"	14"	39K-28K	39K-28K	39K-28K	39K-28K	39K-28K	39K-28K
	18"	18"	24"	20-1/2"	17"	13-1/2"	36K-25K	36K-25K	_	_	_	—
DOUBLE-FLAME*	24"	18"	28"	20-1/2"	17"	13-1/2"	36K-25K	36K-25K	_	_	_	—
MEGA-FLAME OUTDOOR	24"	24"	32-1/4"	22-3/4"	28"	15-1/2"	40K-29K	40K-29K	_	_	40K-29K	40K-29K
	30"	24"	39"	26-3/4"	28"	15-1/2"	40K-29K	40K-29K	_	_	40K-29K	40K-29K
	36"	30"	47"	33"	28"	15-1/2"	40K-29K	40K-29K	—	—	40K-29K	40K-29K
MULTI-SIDED	27"	27"	32"	32"	17"	19"	39K-20K	39K-20K	—	—	—	_

\* Manual Control Model available; NG 36K-19K, LP 36K-19K

### **CONTROL OPTIONS**

Optional Remote Ready Controls



EcoFlow Touch Screen Multi-Function Remote



TRC T'stat On/Off Remote



RCKIT 4001 On/Off Remote

275	
	,
*******	
Real Property lies	

GWMT1 Wall Mount T'stat Control Kit

FRONT COVER 30" Silverstone Timber Log Set and Nature Flame Series burner shown in a VRT6042 Vent-Free Gas Firebox



© 2025 Innovative Hearth Products 785692M 06/25 SuperiorFireplaces.us.com



Visit website for additional Multi-Sided Vent-Free Log Set information