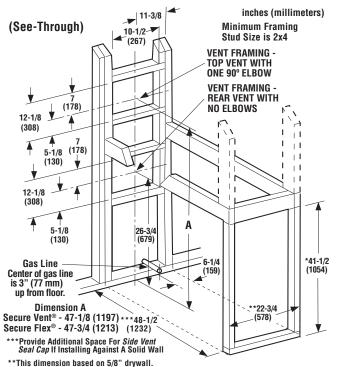
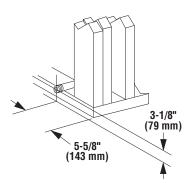
Fireplace Dimensions

DIRECT-VENT FIREPLACES

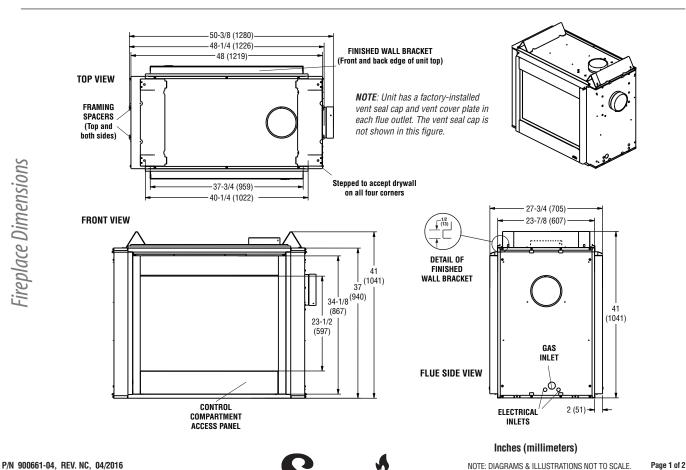




Route a 1/2" (13 mm) gas line to the right side of the appliance as shown

For 1/2" drywall use 23"

*This dimension can be reduced to 41"(1042 mm). This results in 0" (0 mm) clearance between framing and unit framing spacers. (The 41-1/2" dimension permits easier fireplace installation, if unit is installed after framing is erected).



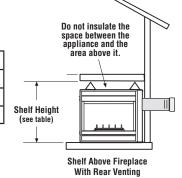
Product Reference Information					
Cat. No.	Model	Shipping Weight	Shipping Volume		
F2270	DRT40STDMN	291 lbs.	42.0 cu.ft.		
F2271	DRT40STDMP	291 lbs.	42.0 cu.ft.		
F2272	DRT40STDEN	291 lbs.	42.0 cu.ft.		

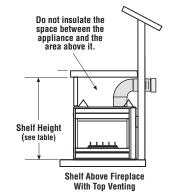


Report No. 14-171

These appliances comply with National Safety Standards and are tested and listed by PFS to ANSI Z21.88 (in Canada, CSA-2.33), and CAN/ CGA-2.17-M91, latest editions, in both USA and Canada, as vented gas fireplace heaters.

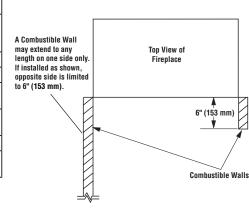
Model	Combustible Shelf Height - Inches (millimeters)				
	Rear Vent - Straight Out the Back		Top Vent - with One 90° Elbow		
	Secure Vent®	Secure Flex®	Secure Vent	Secure Flex	
DRT40ST	41-1/8 (1045)	41-1/8 (1045)	53-7/8 (1368)	55-5/8 (1413)	

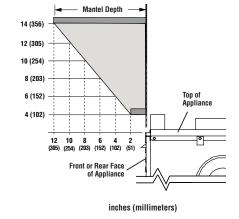


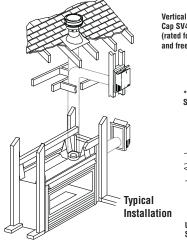


Minimum Clearances Inches (millimeters)				
Back & Sides	1/2 (13) 0 (0) from Spacers or Dimples			
Top Spacers	0 (0)			
Floor	0 (0)			
From Bottom of Unit To Ceiling	64 (1626)			
Vent	3 (77) Top* / 1 (26) Sides & Bottom			
Service Clearances - Feet (meters)				
Front, Back & Sides	3 feet (0.9 meters)			

*NOTE: 3" (77 mm) above any horizontal/ inclined vent component.

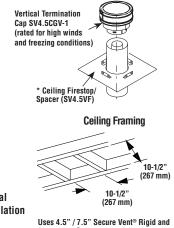




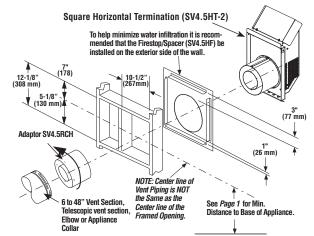




Printed in U.S.A. @ 2016 Innovative Hearth Products P/N 900661-04 REV. NC 04/2016







Specifications and clearances are subject to change without notice. Refer to Installation Manual before installation of these appliances for updated dimensions and instructions.



