
# WOOD BURNING FIREPLACES





## STANDARD FEATURES

Available in 36" and 42" models

- Radiant smooth-faced or circulating rolled louver models
- Fully insulated firebox for increased performance in colder climates
- White stacked refractory panels
- Log grate
- Includes mesh fire screens
- Optional glass doors available in black trim for improved safety
- Optional gas log sets deliver the charm of a wood fire with the convenience of gas
- Includes adjustable outside air damper
- Fan kit available (for circulating models only)
- Durable textured powder coat finish
- Uses IHP 8DM or 8HT (required for Canada) chimney system
- 20 year limited warranty

INTERIOR (Required)



White Stacked



Chestnut Hill



Blonde Oak



Bison Mountain

**GAS LOG SETS** 

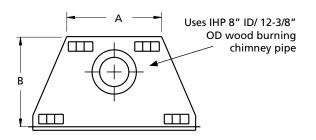
Chestnut Hill HD

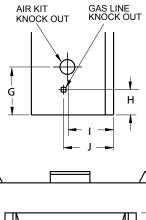


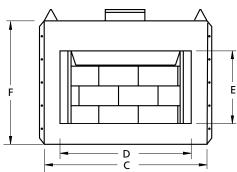
Rich Oak



Western Timber








BLACKSTONE 36	<b>BLACKSTONE 42</b>

A	22-1/2"	28-1/2"
В	21-1/8"	21-1/8"
C	38"	44"
D	36"	42"
E	21-1/2"	21-1/2"
F	34"	33"
G	13-7/8"	10-3/8"
Н	9-1/8"	8-1/4"
I	9-5/8"	7"

WIDTH	38-1/4"	44-1/4"
HEIGHT	38-5/8"	37-5/8"
DEPTH	22"	22"

### **ADDITIONAL ACCESSORIES**

- BI-FOLD GLASS DOORS
- OUTSIDE AIR KIT
- \* GAS LOGS
- FAN KIT (LOUVERED MODELS ONLY)



Bi-fold tempered glass doors are expertly crafted.

### INTERIOR FIREBOX DIMENSIONS\*

	BLACKSTONE 36	BLACKSTONE 42	
FRONT WIDTH	34-3/4"	38-7/8"	
REAR WIDTH	19-3/8"	25-3/8"	
DEPTH	14-1/2"	14-1/2"	
HEIGHT	21-1/2"	21-1/2"	

<sup>\*</sup> To assist with compatible log size selection

#### IMPORTANT NOTES:

As with any freplace, this appliance is extremely hot during operation. Read and understand all operating instructions before using this appliance. For further information, consult your dealer.

Local conditions, such as elevation, wind, vent configuration and choice of fuel will affect overall appearance of the fire and heating performance. Performance can also vary with home design and insulation, climate, condition and type of fuel used, appliance location, burn rate, accessories chosen, chimney installation and how the appliance is operated.

Diagrams, illustrations and photographs are not to scale—consult installation instructions. Product designs, materials, dimensions, specifications, colors and prices are subject to change or discontinuance without notice.





