TUSCAN

WOOD BURNING FIREPLACES OUTDOOR





STANDARD FEATURES

- Available in 36" and 42" models
- * Radiant smooth-faced models
- * Refractory panels in stacked or herringbone patterns
- Heavy duty stainless steel log grate
- Easy access damper control
- Stainless steel screens retract into hidden screen pockets
- Adjustable outside air damper
- Stainless steel drain pan available
- Stainless steel construction for long lasting oudoor use
- Uses IHP 8 DM (1700°) double wall air cooled wood burning chimney
- Uses IHP 8 HT (2100°) heavy gauge double wall air cooled wood burning chimney recommended for cold climates (required for Canada)
- Cold air collar kit available
- 20 Year Limited Warranty

DOORS (Optional)



Bi-Fold Doors



Black

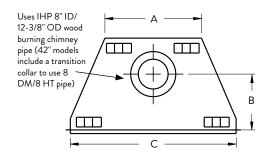
LINERS (Choose One)

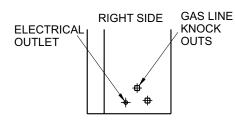


Stacked

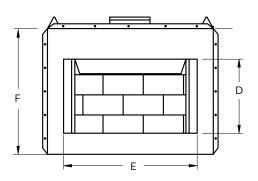


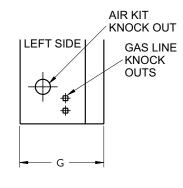
Herringbone





	TUSCAN 36	TUSCAN 42
\boldsymbol{A}	29"	36"
В	11-3/4"	11-3/4"
C	41"	48"
D	21"	24"
E	35"	42"
F	37"	41"
G	21"	22-1/2"





FRAMING SPECIFICATIONS

	TUSCAN 36	TUSCAN 42
WIDTH	41-3/4"	49-3/4"
HEIGHT	41-3/4"	47-1/4"
DEPTH	21-7/8"	23-1/2"

IMPORTANT NOTES:

As with any fireplace, this appliance is extremely hot during operation. Read and understand all operating instructions before using this appliance. For further information, consult your dealer.

Local conditions, such as elevation, wind, vent configuration and choice of fuel will affect overall appearance of the fire and heating performance. Performance can also vary with home design and insulation, climate, condition and type of fuel used, appliance location, burn rate, accessories chosen, chimney installation and how the appliance is operated.

Diagrams, illustrations and photographs are not to scale—consult installation instructions. Product designs, materials, dimensions, specifications, colors and prices are subject to change or discontinuance without notice.

CORNER FRAMING SPECIFICATIONS

	TUSCAN 36	TUSCAN 42	
Н	24-7/16"	27-9/16"	
I	52-7/8"	59-5/16"	
J	17-1/4"	19-1/2"	
К	73-13/16"	83-7/8"	

