# Innovative Hearth Products, LLC

Project # 18-452 Model: GV300GL AKA: ML300GL Type: Residential Non-catalytic Wood Fired Heater February 1, 2019

EPA Test Method 28R for Certification and Auditing of Wood Heaters

Contact: Mr. Matthew Romanow 1502 14<sup>th</sup> St. NW Auburn, WA 98001 (253) 735-1100 Mathew.romanow@ihp.us.com <u>www.ihp.us.com</u>

Prepared by: Sebastian Button, Laboratory Supervisor



11785 SE Highway 212 – Suite 305 Clackamas, OR 97015-9050 (503) 650-0088 WWW.PFSTECO.COM This page intentionally left blank.

## Contents

Affidavit	3
Introduction	4
Notes	4
Wood Heater Identification and Testing	5
Test Procedures and Equipment	6
Results	7
Summary Table	7
Weighted Average Calculation Summary	8
Test Run Narrative	
Run 1	
Run 2 Run 3	
Run 4	
Run 5	
Run 6	
Test Conditions Summary	
Appliance Operation and Test Settings	
Appliance Operation and Test Settings Settings & Run Notes	
	11
Settings & Run Notes	11 
Settings & Run Notes Appliance Description	11 
Settings & Run Notes Appliance Description Appliance Dimensions	11 
Settings & Run Notes Appliance Description Appliance Dimensions Test Fuel Properties	11 
Settings & Run Notes Appliance Description Appliance Dimensions Test Fuel Properties Sampling Locations and Descriptions	11 12 13 16 17 17
Settings & Run Notes Appliance Description Appliance Dimensions Test Fuel Properties Sampling Locations and Descriptions Sample Points	11 12 13 16 17 17 18
Settings & Run Notes Appliance Description Appliance Dimensions Test Fuel Properties Sampling Locations and Descriptions Sample Points Sample Points	11 12 13 16 17 17 17 18 18
Settings & Run Notes Appliance Description Appliance Dimensions Test Fuel Properties Sampling Locations and Descriptions Sample Points Sampling Methods Analytical Methods Description	11 12 13 16 17 17 17 18 18 18
Settings & Run Notes Appliance Description Appliance Dimensions Test Fuel Properties Sampling Locations and Descriptions Sample Points Sample Points Analytical Methods Description Calibration, Quality Control and Assurances	11 12 13 16 17 17 17 18 18 18 18
Settings & Run Notes Appliance Description Appliance Dimensions Test Fuel Properties Sampling Locations and Descriptions Sample Points Sample Points Sampling Methods Analytical Methods Description Calibration, Quality Control and Assurances Appliance Sealing and Storage	11 12 13 16 17 17 17 18 18 18 18 18

## Affidavit

PFS-TECO was contracted by Innovative Hearth Products, LLC (IHP) to provide testing services for the GV300GL Non-Catalytic Wood-Fired Room Heater per EPA Method 28R, *Certification and Auditing of Wood Heaters*. All testing and associated procedures were conducted at PFS-TECO's Portland Laboratory beginning on 1/7/2019 and ending on 1/11/2019. PFS-TECO's Portland Laboratory is located at 11785 SE Highway 212 – Suite 305, Clackamas, Oregon 97015. Testing procedures followed EPA Method 28R and ASTM E2780, *Standard Test Method for Determining Particulate Matter Emissions from Wood Heaters*. Particulate sampling was performed per ASTM E2515, *Standard Test Method for Determining Collected by a Dilution Tunnel*.

PFS-TECO is accredited by the U.S. Environmental Protection Agency for the certification and auditing of wood heaters pursuant to subpart AAA of 40 CFR Part 60, New Source Performance Standards for Residential Wood Heaters and subpart QQQQ of 40 CFR Part 60, Standards of Performance for New Hydronic Heaters and Forced Air Furnaces, Methods 28R, 28WHH, 28 WHH-PTS, and all methods listed in Sections 60.534 and 60.5476. PFS-TECO holds EPA Accreditation Certificate Numbers 4 and 4M (mobile). PFS-TECO is accredited by IAS to ISO 17020:2012 "Criteria for Bodies Performing Inspections, By A2LA to ISO 17025:2005 "Requirements for Testing Laboratories", and by Standards Council of Canada to ISO 17065:2012 "Requirements for Bodies Operating Product Certification Systems".

The following people were associated with the testing, analysis and report writing associated with this project.

Sebastian Button, Laboratory Supervisor

# Introduction

Innovative Hearth Products of Auburn, WA, contracted with PFS-TECO to perform EPA certification testing on GV300GL Non-Catalytic Wood-Fired Room Heater. All testing was performed at PFS-TECO's Portland Laboratory. Testing was performed by Mr. Sebastian Button.

## Notes

- Prior to start of testing, 50 hours of conditioning was performed per ASTM E2780.
- Prior to start of testing, the dilution tunnel was cleaned with a steel brush.
- Front filters were changed on sample train A at one hour for all 7 test runs.
- A total of 7 test runs were performed in accordance with EPA Method 28R, 1 at the maximum burn rate category, 1 at the medium high burn rate category, 4 at the medium low burn rate category, three of which was meets the 1.00 kg/hr or less requirement for stoves operating at minimum air setting, and 1 fan confirmation test, see Run Narrative section for further detail on each run.

## **Wood Heater Identification and Testing**

- Appliance Tested: GV300GL
- Serial Number: Un-serialized Prototype PFS Tracking Number 0018
- Manufacturer: Innovative Hearth Products, LLC
- Catalyst: No
- Heat exchange blower: **Optional**
- Type: Wood Stove
- Style: Free Standing
- Date Received: Monday, January 07, 2019
- Wood Heater Aging: August 1, 2018 December 12, 2018
- Testing Period Start: *Monday, January 07, 2019* Finish: *Friday, January 11, 2019*
- Test Location: *PFS-TECO Portland Laboratory, 11785 SE HWY 212 Suite 305, Clackamas, OR 97015*
- Elevation: *≈131 Feet above sea level*
- Test Technician(s): Sebastian Button
- Observers: Bob Wayman of IHP

## **Test Procedures and Equipment**

All Sampling and analytical procedures were performed by Sebastian Button. All procedures used are directly from ASTM E2780 and ASTM E2515. See the list below for equipment used. See Appendix C submitted with this report for calibration data.

Equipment List:

Equipment ID#	Equipment Description
040	Delmhorst J-2000 Wood Moisture Meter
041	Rice Lake 3'x3' floor scale w/digital weight indicator
050	Digiweigh DWP12i Platform Scale
053	APEX XC-60 Digital Emissions Sampling Box A
054	APEX XC-60 Digital Emissions Sampling Box B
055	APEX Ambient sampling box
057	California Analytical ZRE CO2/CO/O2 IR ANALYZER
109A/B	Troemner 100mg/200mg Audit Weights
107	Sartorius Analytical Balance
051	10 lb audit weight
064	Digital Barometer
090	Dewalt Tape Measure
092	Digital Calipers
095	Anemometer
111	Microtector
CC144992	Gas Analyzer Calibration Span Gas
CC332147	Gas Analyzer Calibration Mid Gas

# **Results**

A total of 7 test runs were performed on the GV300GL. Run #1 was excluded from the weighted average on a 2-for-1 basis (see Runs 3 & 5). Run #2 failed average surface temperature delta requirements, and Run #6, a fan confirmation test, were not used in any weighted average results calculations. The weighted average emissions rate for the 4 run test series was measured to be <u>**1.8 g/hr**</u> with a Higher Heating Value efficiency of <u>**74.1%**</u>. The average CO emission rate for the 4 tests was <u>**2.5 g/min**</u>. The IHP GV300GL Non-Catalytic Wood-Fired Room Heater meets the 2020 crib wood PM emission standard of  $\leq$  2.0 g/hr per CFR 40 part 60, §60.532 (b).

Detailed individual run data can be found in Appendix A submitted with this report.

	Cat. 2 ≤1.00 kg/hr.¹	Cat. 2 ≤1.00 kg/hr.²	Cat. 2 ≤1.00 kg/hr.	Cat. 2 0.80 - 1.25 kg/hr.	Cat. 3 1.25 - 1.90 kg/hr.	Cat. 4 Max Burn Rate	Fan Confirmation (Cat. 2) <sup>3</sup>
Date	1/7/2019	1/8/2019	1/9/2019	1/10/2019	1/10/2019	1/11/2019	1/11/2019
Run Number	1	2	3	5	4	6	7
Emission Rate (g/hr).	5.73	1.26	1.40	1.21	2.24	4.39	0.65
Burn Rate (kg/hr)	0.95	0.86	0.99	1.08	1.86	3.10	1.25
Heat Output (Btu/hr)	13,040	12,065	13,693	14,835	25,364	39,232	17,270
Overall Efficiency (% HHV)	74.3	75.5	75.3	74.6	73.7	68.6	74.9
CO Emissions (g/MJ Output)	7.9	6.4	6.7	7.3	5.8	5.5	4.2
CO Emissions (g/kg Dry Fuel)	116.8	96.4	99.7	107.9	84.5	74.4	62.0
CO Emissions (g/min)	1.82	1.4	1.6	1.9	2.6	3.8	1.3
ASTM E2515 Emissions – First Hour (g/hr)	35.5	8.2	7.4	6.1	6.8	8.5	2.2
Weighted particulate emission average of 4 test runs: 1.8 grams per hour.							
Weighted average HHV efficiency of 4 test runs: 74.1%.							

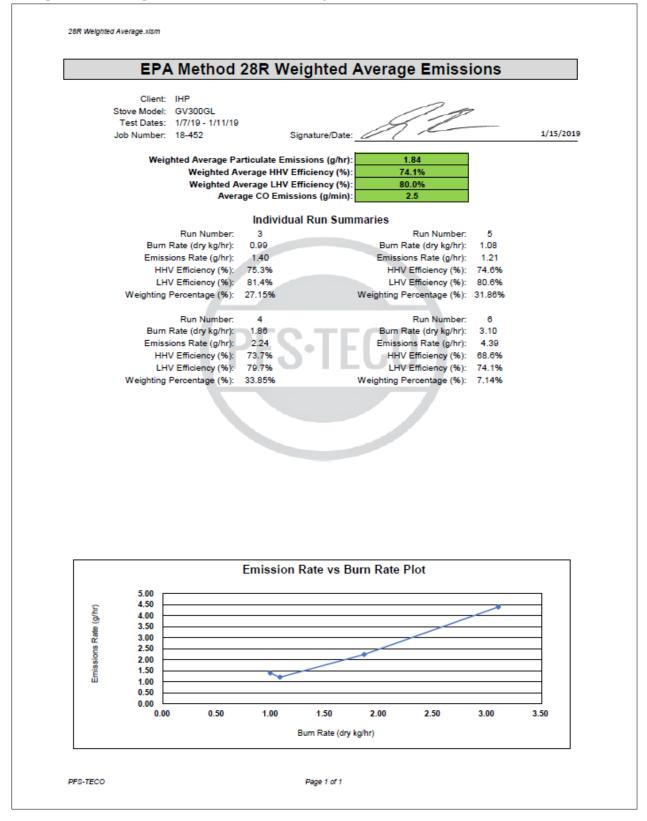
## Summary Table

<sup>1</sup>Test not included in weighted average calculation on 2-for-1 basis, runs 3 and 5 are also category 2 burn rates.

<sup>2</sup>Test not included in weighed average, delta T exceeded 126°F (151°F).

<sup>3</sup>Fan Confirmation test not included in weighted average calculations.

## Weighted Average Calculation Summary



## Test Run Narrative

### Run 1

Run 1 was performed on 1/7/2019 as a category 2 test, per EPA Method 28R. The total test time was 470 minutes. The particulate emissions rate for the test was 5.73 g/hr, the burn rate was 0.95 kg/hr with an HHV efficiency of 74.3%. The Train A front filter was changed at 1 hr to determine 1<sup>st</sup> hour emissions. All test results were appropriate and valid. There were no anomalies and all test criteria were met.

This test was excluded from the weighted average calculation on accordance with ASTM E2780 Section 9.5.13, "If more than one test run is conducted at a specified burn rate, the results from at least two thirds of the test runs in that burn rate category shall be used in calculating the weighted average emissions rate." Test runs 3 and 5 were used in calculating the weighted average in lieu of this test run.

### Run 2

Run 2 was performed on 1/8/2019 as a category 2 test, per EPA Method 28R. The total test time was 570 minutes. The particulate emissions rate for the test was 1.26 g/hr, the burn rate was 0.86 kg/hr with an HHV efficiency of 75.5%. The Train A front filter was changed at 1 hr to determine 1<sup>st</sup> hour emissions. Per ASTM E2780 Section 9.5.10, the average of the wood heater surface temperatures at the end of the test shall agree with the average surface temperature at the start of the test run within 126°F, or the test is invalid. The difference in surface temperature between the beginning and end of this test was 151°F, therefore this test is invalid and is not included in the weighted average calculations.

### Run 3

Run 3 was performed on 1/9/2019 as a category 2 test, per EPA Method 28R. The total test time was 490 minutes. The particulate emissions rate for the test was 1.40 g/hr, the burn rate was 0.99 kg/hr with an HHV efficiency of 75.3%. The Train A front filter was changed at 1 hr to determine 1<sup>st</sup> hour emissions. All test results were appropriate and valid. There were no anomalies and all test criteria were met.

This test meets the burn rate requirements described in EPA Method 28 Section 8.1.1.3.2 as a category 2 test with a burn rate of 1.00 kg/hr or less for wood stoves that cannot be operated at burn rates less than 0.8 kg/hr. This test was performed with the air control set to its lowest setting, it is not possible to operate the stove at a lower air setting. Therefore, this test will be used in lieu of a category 1 test.

### Run 4

Run 4 was performed on 1/10/2019 as a category 3 test, per EPA Method 28R. The total test time was 260 minutes. The particulate emissions rate for the test was 2.24 g/hr, the burn rate was 1.86 kg/hr with an HHV efficiency of 73.7%. The Train A front

filter was changed at 1 hr to determine 1<sup>st</sup> hour emissions. All test results were appropriate and valid. There were no anomalies and all test criteria were met.

### Run 5

Run 5 was performed on 1/10/2019 as a category 2 test, per EPA Method 28R. The total test time was 450 minutes. The particulate emissions rate for the test was 1.21 g/hr, the burn rate was 1.08 kg/hr with an HHV efficiency of 74.6%. The Train A front filter was changed at 1 hr to determine 1<sup>st</sup> hour emissions. All test results were appropriate and valid. There were no anomalies and all test criteria were met.

#### Run 6

Run 6 was performed on 1/11/2019 as a category 4 test, per EPA Method 28R. The total test time was 160 minutes. The particulate emissions rate for the test was 4.39 g/hr, the burn rate was 3.10 kg/hr with an HHV efficiency of 68.6%. The Train A front filter was changed at 1 hr to determine 1<sup>st</sup> hour emissions. All test results were appropriate and valid. There were no anomalies and all test criteria were met.

#### Run 7

Run 7 was performed on 1/11/2019 as a category 2 fan confirmation test, per EPA Method 28R. The total test time was 380 minutes. The particulate emissions rate for the test was 0.65 g/hr with a burn rate of 1.25 kg/hr. All test results were appropriate and valid. There were no anomalies and all test criteria were met. Since the particulate emissions rate is within 1.0 g/hr of another category 2 test (run 5, 1.08 g/hr) the blower is determined not to have a significant impact on emissions performance and may therefore be approved as an optional accessory. This test run is not included in the weighted average calculations presented in the results summary.

# **Test Conditions Summary**

Testing conditions for all runs fell within allowable specifications of ASTM E2780 and ASTM E2515. A summary of facility conditions, fuel burned, and run times is listed below.

Runs	Ambient (°F)		Relative Humidity (%)		Average Barometric Pressure	Preburn Fuel Weight	Test Fuel Weight	Test Fuel Moisture	Test Run Time
	Pre	Post	Pre	Post	(In. Hg.)	(lbs)	(lbs)	(%DB)	(Min)
1	68	66	37.7	42.9	30.02	16.7	19.6	21.5	470
2	69	67	27.8	32.9	29.69	16.9	21.6	21.4	570
3	71	70	26.0	27.6	29.69	15.1	21.1	21.2	490
4	72	73	36.6	28.3	29.97	16.4	21.3	21.8	260
5	75	69	28.3	24.9	29.89	15.7	21.5	22.8	450
6	74	71	19.7	23.9	29.80	15.3	21.1	23.3	380

## Appliance Operation and Test Settings

The appliance was operated according to procedures as described in the Operations Manual, found in Appendix B submitted with this report. Detailed run information can be found in Appendix A submitted with this report.

### Settings & Run Notes

	Pre-Burn Air Setting	Test Run Air and Fan Settings							
Run 1	Adjustable Primary Air Control (PAC) fully closed.	Adjustable PAC fully closed, fan turned on to low setting 30 minutes after loading, per manufacturer's instructions							
Run 2	Adjustable PAC fully closed.	Adjustable PAC fully closed, fan turned on to low setting 30 minutes after loading, per manufacturer's instructions							
Run 3	Adjustable PAC fully closed.	Adjustable PAC fully closed, fan turned on to low setting 25 minutes after loading, per manufacturer's instructions							
Run 4	Adjustable PAC open 0.75" from bottom of channel to bottom of control rod	of Adjustable PAC open 0.75", fan turned on to high setting 5 minutes after loading, per manufacturer's instructions.							
Run 5	Adjustable PAC open 0.0625" from bottom of channel to bottom of control rod	Adjustable PAC open 0.0625", fan turned on to low setting 15 minutes after loading, per manufacturer's instructions.							
Run 6	Adjustable PAC fully open.	Adjustable PAC fully open, fan turned on to high setting immediately after loading, per manufacturer's instructions							
Run 7	Adjustable PAC fully closed	Adjustable PAC fully closed, fan off for duration of test, fan confirmation test.							

# **Appliance Description**

### Model(s): GV300GL

Additional Models Discussion: In addition to the GV300GL, the manufacturer also offers the model ML300GL, which is identical in firebox construction and air intake/control. The difference between the two models is that the GV300GL is a free-standing appliance, while the ML300GL is designed to be a fireplace insert. The difference between to two models is not expected to cause to appliance to exceed to required emissions limit.

Appliance Type: Non-Catalytic Wood-Fired Room Heater

Firebox Volume: 2.92 ft<sup>3</sup>

**Air Introduction System:** Primary Air enters the firebox from the rear bottom of the appliance and is channeled up the sides on the appliance and down through the air wash. Primary air is controlled via a damper arm located on the side of the stove, which moves up (open) to down (closed). In addition to the primary air the stove utilizes a startup air system in which, upon opening of the door, a bypass flapper allows additional air into the primary air stream adjacent to the control damper, a mechanical timer slowly closes the bypass damper over a period of approximately 25 minutes. Secondary air is pulled through a fixed opening in to rear bottom of the appliance and channeled up through 4 secondary air tubes. Dimensions on all these features can be found in Appendix D.

**Baffles**: A pair of mating 8.73" x 17.87" x 0.50" C-Cast baffle boards mate together to form a baffle which rests on top of the secondary air tubes.

**Refractory Insulation:** The firebox is lined with 1" thick firebrick.

Flue Outlet: 6-inch exhaust outlet located on the top of the appliance.

### Catalytic Combustor: N/A

**Fan:** The appliance is optionally offered with a convection fan that attached to the rear of the appliance.

**Gasketing:** 7/8" fiberglass rope gasket seals the door against the firebox, 1" x 1/8" "u" channel gasket is used to seal the 5mm ceramic glass against the door frame.

## Appliance Dimensions

GV300GL Unit Dimensions					
Height	Width	Depth	Firebox Volume	Weight	
36.125"	26.5"	27.375"	2.92 ft <sup>3</sup>	445 lbs	

Appliance design drawings can be found in Appendix D submitted with the CBI copy of this report.



## Appliance Front

# Appliance Left





# Appliance Right

# Appliance Rear



# **Test Fuel Properties**

Test fuel used was dimensional Doug fir lumber, air-dried to the specified moisture content range. Typical fuel loads are pictured below:



Typical Test Fuel Load Configuration

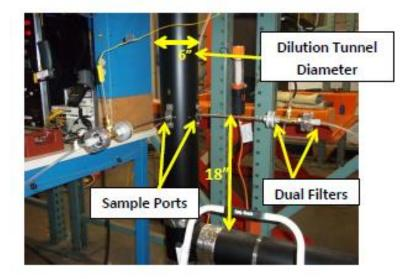
## Typical Test Fuel Loaded in Test Stove




## **Sampling Locations and Descriptions**

Sample ports are located 16.5 feet downstream from any disturbances and 1 foot upstream from any disturbances. Flow rate traverse data was collected 12 feet downstream from any disturbances and 5.5 feet upstream from any disturbances. (See below).

### Sample Points





## **Sampling Methods**

ASTM E2515 was used in collecting particulate samples. The dilution tunnel is 6 inches in diameter. All sampling conditions per ASTM E2515 were followed. No alternate procedures were used, and no sampling intervals fell outside of proportional rates of +/-10%.

## **Analytical Methods Description**

All sample recovery and analysis procedures followed ASTM E2515 procedures. At the end of each test run, filters, O-Rings and probes were removed from their housings, dessicated for a minimum of 24 hours, and then weighed at 6 hour intervals to a constant weight per ASTM E2515-11 Section 10.

# **Calibration, Quality Control and Assurances**

Calibration procedures and results were conducted per EPA Method 28R, ASTM E2515-11 and ASTM E2780. Test method quality control procedures (leak checks, volume meter checks, stratification checks, proportionality results) followed the procedures outlined.

# **Appliance Sealing and Storage**

Upon completion of testing, the appliance was secured with metal strapping and the seal below was applied, the appliance was then returned to the manufacturer's location at: 1502 14<sup>th</sup> St. NW Auburn, WA 98001, for archival.

Sealing Label

### ATTENTION:

THIS SEAL IS NOT TO BE BROKEN WITHOUT PRIOR AUTHORIZATION FROM THE UNITED STATES ENVIRONMENTAL PROTECTION AGENCY.

THIS APPLIANCE HAS BEEN SEALED INACCORDANCE WITH REQUIREMNTS OF 40CFR PART 60 SUBPART AAA §60.535 (a)(2)(vii)

REPORT #\_\_

DATE SEALED

MANUFACTURER

MODEL #

## Sealed Unit



# **List of Appendices**

The following appendices have been submitted electronically in conjunction with this report:

- Appendix A Test Run Data, Technician Notes, Sample Analysis, and Photos
- Appendix B Labels and Manuals
- Appendix C Equipment Calibration Records
- Appendix D Design Drawings (CBI Report Only)
- Appendix E Manufacturer QAP (CBI Report Only)