

The DRT40ST Series gas direct-vent fireplace offers a see-through configuration that serves as a primary focal point for multiple rooms. With an exceptional glass viewing area and the intense flame presentation of a powerful pan burner, the DRT40ST Series creates a beautiful, natural-looking fire that enhances the comfort and elegance of several rooms.

FEATURES

- Available in a 40" see-through model
- ♠ Combination top/rear flue configuration
- Energy saving electronic ignition
- Outstanding heating efficiency for increased comfort and lower operating costs
- Standard tempered glass and a protective screen*
- ♠ Beautifully crafted ceramic fiber "oak" log set with heavy-duty grate
- Clean faced heat-circulating design
- Black painted interior (optional ceramic fiber liner available)
- Durable textured powder coat finish
- ♠ Optional blower and hand-held remote controls available
- 4 20 Year Limited Warranty

INTERIOR



Black Painted (Standard)



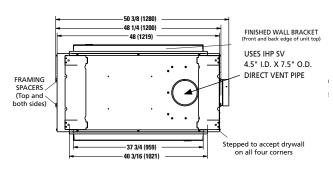
Buff Stacked Ceramic Fiber Liner



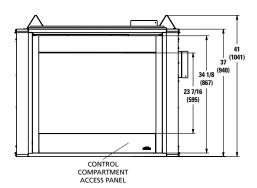
Optional Touch Remote

^{*}All applicable models comply with ANSI Z21.50/88 barrier requirements.

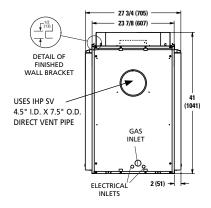
TOP VIEW

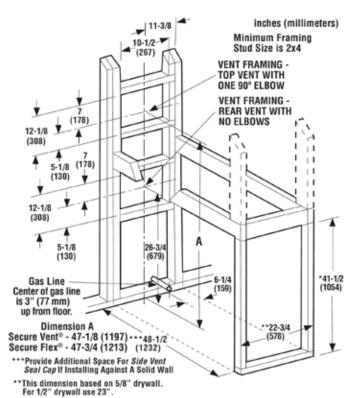


FRONT VIEW



FLUE SIDE VIEW





*This dimension can be reduced to 41"(1042 mm). This results in 0" (0 mm) clearance between framing and unit framing spacers. (The 41-1/2" dimension permits easier fireplace installation, if unit is installed after framing is erected).

DRT40ST FIREPLACE EFFICIENCIES — Listed to ANSI Z21.88 as a gas fireplace heater MODEL FUEL BTU/HR AFUE** P4 / ENERGUIDE DRT40ST DEN NG 37,000 68.2% 57.7%

**Annual Fuel Utilization Efficiency (AFUE) is the recognized U.S. rating system for the total efficiency of heating products.

IMPORTANT NOTES:

As with any fireplace, this appliance is extremely hot during operation. Read and understand all operating instructions before using this appliance. For further information, consult your dealer.

Local conditions, such as elevation, wind, vent configuration and choice of fuel will affect overall appearance of the fire and heating performance. Performance can also vary with home design and insulation, climate, condition and type of fuel used, appliance location, burn rate, accessories chosen, chimney installation and how the appliance is operated.

Diagrams, illustrations and photographs are not to scale—consult installation instructions. Product designs, materials, dimensions, specifications, colors and prices are subject to change or discontinuance without notice.





