## **B-VENT GAS FIREPLACES**

# BRT40ST



The BRT40ST Series gas B-vent fireplace offers a see-through configuration that serves as a primary focal point for multiple rooms. With an exceptional glass viewing area and the intense flame presentation of a powerful pan burner, the BRT40ST Series creates a beautiful, natural-looking fire that enhances the comfort and elegance of several rooms.

## **FEATURES**

- 🔸 Available in a 40" see-through model
- 🔸 Top flue 6" B-vent configuration
- Millivolt ignition provides continued operation in the event of a power outage
- Standard tempered glass and a protective screen\*
- Heautifully crafted ceramic fiber "oak" log set with heavy-duty grate
- 🤸 Clean faced heat-circulating design
- Black painted interior (optional ceramic fiber liner available)
- 🤞 Durable textured powder coat finish
- Optional outside air kit for increased performance
- 🤞 Optional hand-held remote control available
- 🤞 20 Year Limited Warranty

\*All applicable models comply with ANSI Z21.50/88 barrier requirements.

## INTERIOR



Black Painted (Standard)

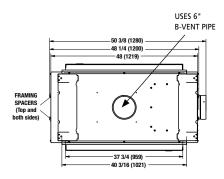


### Buff Stacked Ceramic Fiber Liner

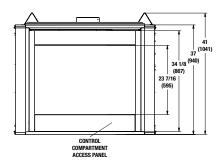


**Optional Touch Remote** 

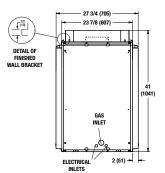
#### **TOP VIEW**







#### **FLUE SIDE VIEW**



inches (millimeters)	Minimum Framing Stud size is 2 x 4	
Gas Line Center of gas line is 3" (77 mm) up from floor.		-
up from floor.	6-7/8 (175)	*41-1/2 (1054)
	41-1/2 (1054)	

BRT40ST FIREPLACE EFFICIENCIES — Listed to ANSI Z21.50 as a decorative gas appliance				
MODEL	FUEL	BTU/HR		
BRT40ST TMN	NG	30,000-37,500		
BRT40ST TMP	LP	27,000-34,000		

#### **IMPORTANT NOTES:**

As with any fireplace, this appliance is extremely hot during operation. Read and understand all operating instructions before using this appliance. For further information, consult your dealer. Local conditions, such as elevation, wind, vent configuration and choice of fuel will affect overall appearance of the fire and heating performance. Performance can also vary with home design and insulation, climate, condition and type of fuel used, appliance location, burn rate, accessories chosen, chimney installation and how the appliance is operated.

Diagrams, illustrations and photographs are not to scale—consult installation instructions. Product designs, materials, dimensions, specifications, colors and prices are subject to change or discontinuance without notice.



Visit us online SuperiorFireplaces.us.com



