DRL4048 & DRL6048

DIRECT-VENT FIREPLACES

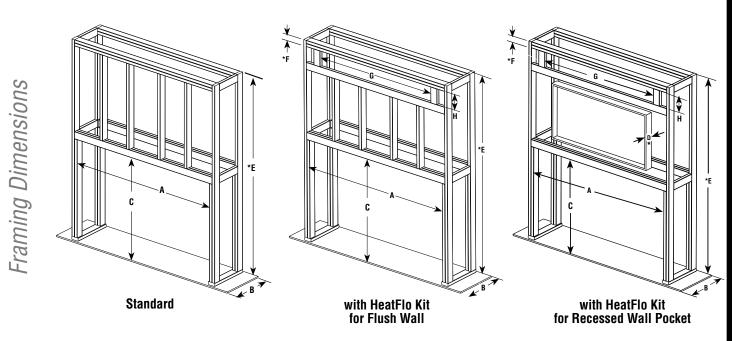
Listing

Report No. F22-797

Listed by PFS TEC0 to - ANSI Z21.88:19 (in Canada, CSA 2.33:19), and CSA 2.17-2017 in both USA and Canada, as vented gas fireplace heaters.

Product Info

	Cat. No.	Model	Weight	Cu. Ft.	Input Rate (Btu/Hr)		
						Natural Gas	Propane (Field Converted)
	F4846	DRL4048	283 lbs (128 kg)	35.25	High	35,000	31,000
					Low	23,500	25,500
	F4847	DRL6048	293 lbs (133 kg)	35.25	High	35,000	31,000
					Low	23,500	25,500



A IMPORTANT NOTE

(Refer to Installation and Operation Manual)

HeatFlo Kits allow for a recessed wall pocket above the fireplace. Follow instructions for Fireplace Framing Dimensions for Recessed Wall Pocket.

Framing Dimensions - Inches (millimeters)												
		A	В	C	D*	E*	F*	G	Н			
48" Models	One Sided Framing	55-5/8 (1413)	19-1/2 (496)	39-1/8 (994)	3-1/2 (89)	84 (2134)	1-1/2 (38)	53-1/2 (1359)	5-1/8 (130)			
40 WOUEIS	See-Thru Framing	55-5/8 (1413)	18-1/2 (470)	39-1/8 (994)	3-1/2 (89)	84 (2134)	1-1/2 (38)	53-1/2 (1359)	5-1/8 (130)			
Optional See-Thru Kit required for See-Thru installation *D Maximum allowable depth *E. Minimum height from appliance base to ceiling *F. Minimum distance from framed opening to ceiling												

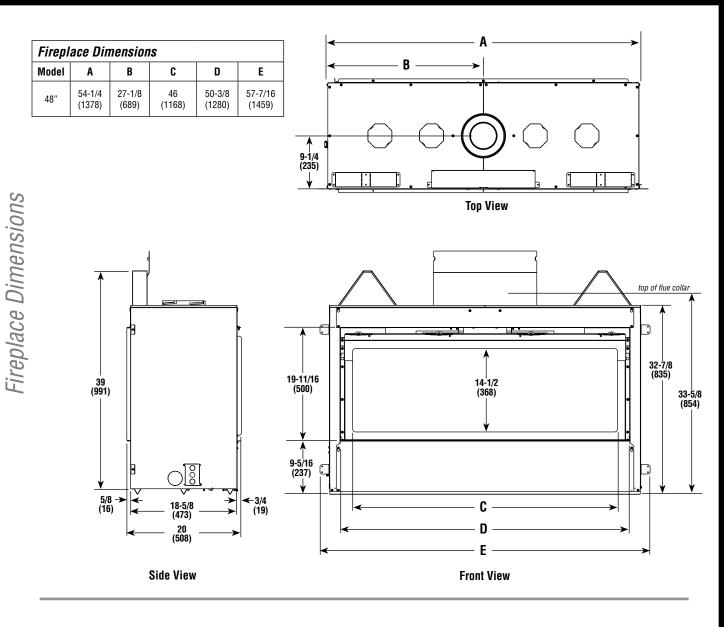
TVs should not be used in situations where the actual TV temperature exceeds the manufacturer's technical specification. Contact the TV manufacturer directly if you cannot locate this information or have questions regarding this information.

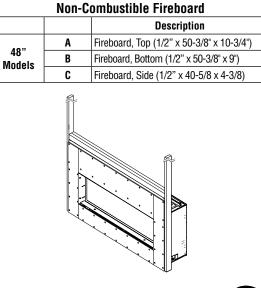
NOTE: DIAGRAMS & ILLUSTRATIONS ARE NOT TO SCALE.

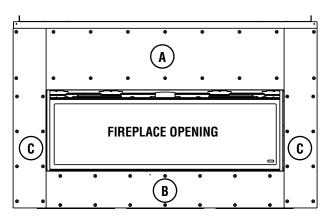
perio

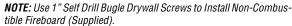
P/N 901226-02, REV. NC, 10/2022

DRL4048 & DRL6048







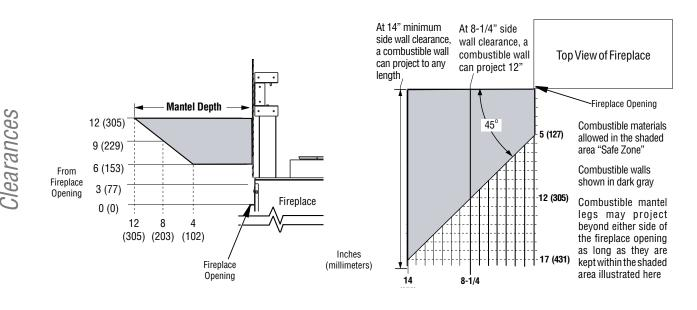




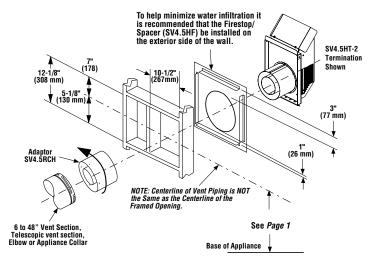
DRL4048 & DRL6048

Combustible Mantel Clearances

Side Wall Clearance



Horizontal Termination

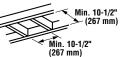


Vertical Termination

Vertical Termination Cap SV4.5GCV.1 (rated for high winds and freezing conditions) * Ceiling Firestop/ Spacer (SV4.5VF)

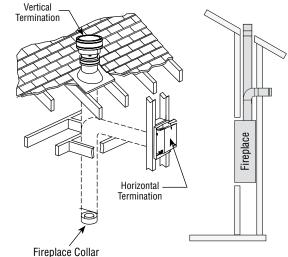
Venting





Uses 4.5" / 7.5" Secure Vent® Rigid and Secure Flex® Direct-Vent Components

Typical Installations



NOTE: Framing details not shown. This illustrates typical locations only.

Specifications and clearances are subject to change without notice. Refer to Installation Manual before installation of these appliances for updated dimensions and instructions.

NOTE: DIAGRAMS & ILLUSTRATIONS ARE NOT TO SCALE.

Printed in U.S.A. @ 2022 Innovative Hearth Products $P/N \ 901059\text{--}00 \ REV.$ NC 10/2022

